

# **Carmel Area WD (CA) - Facility Influent**

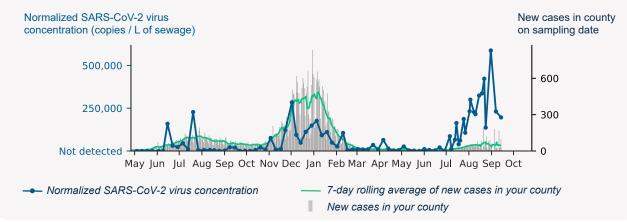
Sample collection date: **September 14, 2021** 

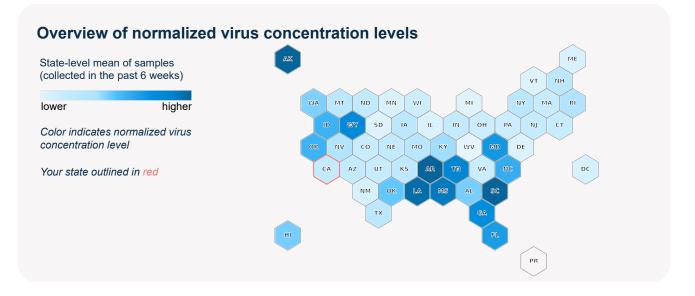
## SARS-CoV-2 virus in wastewater

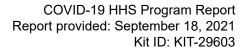


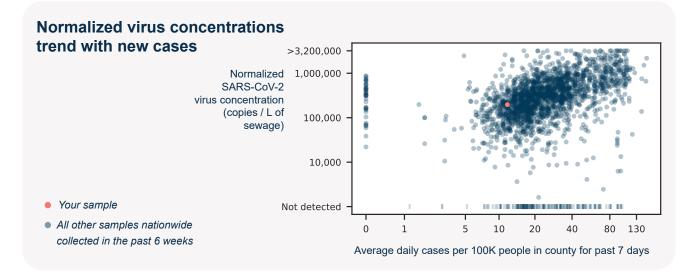
\*Normalized virus concentration value is derived by adjusting the raw virus concentration to the PMMoV fecal marker in order to account for dilution

### Normalized virus concentration over time







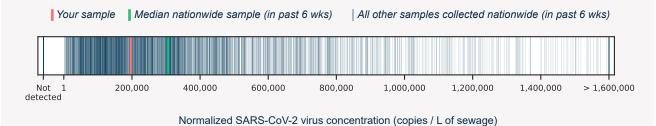


віо

вот

### Normalized virus concentrations in comparison

Your sample has higher concentration levels than **34%** of all quantifiable samples collected in the past six weeks.



### Learn more about Biobot's protocols and methodology by visiting <u>http://www.biobot.io/hhs-report-notes</u>

The results in this report may differ from the results provided to you by HHS Protect and submitted to the CDC's National Wastewater Surveillance System. These differences are expected and arise from different approaches to reporting.